Unicorn Open 2024 Presented by Discmania



Caddie Book

25. & 26.05.2024



Welcome to the Unicorn Open 2024

presented by Discmania



We are very happy that you found your way to the beautiful Tyrol to be part of the 2. edition of the Unicorn Open.

The tournament will take place on 2 days and 3x18 holes will be played.

On Saturday, 25.05. two rounds will be played (morning + afternoon). On Sunday, 26.05. the third and final round will be played in the morning.

This caddy book is primarily the player's meeting. However, we will all meet again before the first round on Saturday morning to announce important points.

Have fun and enjoy the beautiful mountain scenery.

Lukas Perro, TD Arno Lingenhel, Co-TD





Schedule

Friday, 24th

from 12:00 | Course open for Practice

Saturday, 25th

from 7:30 | Check-in at the event center

8:30 Player's meeting to announce last open points

& answer questions

~9:30 | Start 1st round

12:00 - 14:00 | Lunch at Tennis Stüberl (event center)

~14:30 | Start 2nd round

~ 17:00 | Get together at Tennisstüberl

Sunday, 26th

from 8:30 | open event center

9:30 | Start 3rd round

~13:00 | Award ceremony



General Information

Arrival

By car: free parking with **Logo-Sign**

at Gschwandtkopf 702, 6100 Seefeld in Tirol

(see Course Overview Plan) + 2 min walk

By train: Seefeld in Tirol Bahnhof followed by a 15 min walk

Catering

Lunch @ Tennis Stüberl

Saturday: Menu 1: 10€

Soup or salad *** Spinach dumplings with melted butter,

parmesan cheese ***small dessert

Menu 2: 12€

Soup or salad *** Chicken curry with fruit rice ***small dessert

Sunday: Menu 1: 10€

Soup or salad *** Macaroni with tomato ragout and mozzarella

pearls *** small dessert

Menu 2: 12€

Soup or salad *** Schnitzel with spaetzle and paprika sauce ***

small dessert

Drinks & Water @ Tennis Stüberl

Acepool

2€, can be paid at check-in (splitted if necessary)

CTP sponsored by DISCGOLF4YOU.com

CTP will be at hole 11 on all 3 rounds. There will be one CTP for men, women & juniors

Grouping/Flights

1st round | random flights

2nd round | by score, mixed between divisions

3rd round | by score within divisions

Ties

Place 1 in each division: sudden death on holes 1-18-1-18-...



CORN OPE



Scoring

We will score with Metrix and PDGA Live!

One player of each card needs to score with Metrix, another player with PDGA Live.

If there are any issues with either scoring method, please replace it with a different method (Udisc, paper, etc.)

Important:

You need to sign your results at Discgolf Metrix at the end of each round. You can either do it on your mobile device or come to the TD to confirm your score.

If there are any questions regarding the scoring, we are happy to help you. Please come to the event center ©









Course

- We highly recommend a Backpack. The course is not suited for Carts.
- OB is marked by a thin blue-white rope which extends to infinity if necessary
- Mandos are marked on the tee signs. All Mando-lines are marked by an orange rope which extends to infinity from the Mando
- Relief is marked by orange flags
- Course equipment such as banners, beach flags, barriers, etc. are an integral part of the course and may not be removed or changed
- Nettles may be removed in accordance with PDGA rules
- Smoking is forbidden on the course and during the rounds
- Ant hills and puddles are played as casual relief. You must take at least 2m from the center of an ant hill
- For safety reasons, any player who gets a lie within 2m of (or goes OB over) any barbed wire fencing may take 2m relief from the fencing
- The 2-meter rule is not in play at this tournament

4

+11

3

93

-10

3

73

3

72

+9

4

103

+4

3

88

-7

3

89

-4

3

85

Par

Length

4

158

3

75

+12

4

-11

3

240 100 118



5

+16

169 139

4

+3

3

78

-2

3

115

-6

3

92

3

103

-11

61

1990



Hole-specific notes

Hole 1:

- Asphalt Roads are OB
- <u>Hazard Island:</u> If your disc lands in the hazard area, +1 and play your lie from the position of the disc

Hole 2:

- Double Mando between the marked trees, if you miss go to the DZ +1
- Left side and beyond OB Rope

Hole 3:

- Area behind left of the Wooden fence OB
- Area behind the wired fence is OB please do not climb over it

Hole 4:

- OB is marked with rope and flags, Basket is OB-surrounded
- Areas with animals are OB be carefull
- Please respect the religious site (stones), do not sit on the stones and do not place objects on them

Hole 5:

Ob line on the left of the tee

Hole 8:

Asphalt road is OB, +1 and play from previous lie

Hole 9:

- Double Mando between the marked trees, if you miss go to the DZ +1
- There is a rope to check C1 distance

Hole 15:

Marked Mando construction right, if you miss go to the DZ +1

Hole 17:

- Relief area inside the orange flags
 - It plays as OB without penalty and you need to mark your lie at the first possible stance

Hole 18:

- Asphalt Roads and beyond are OB
- Hazard Island Green of hole 1 is OB







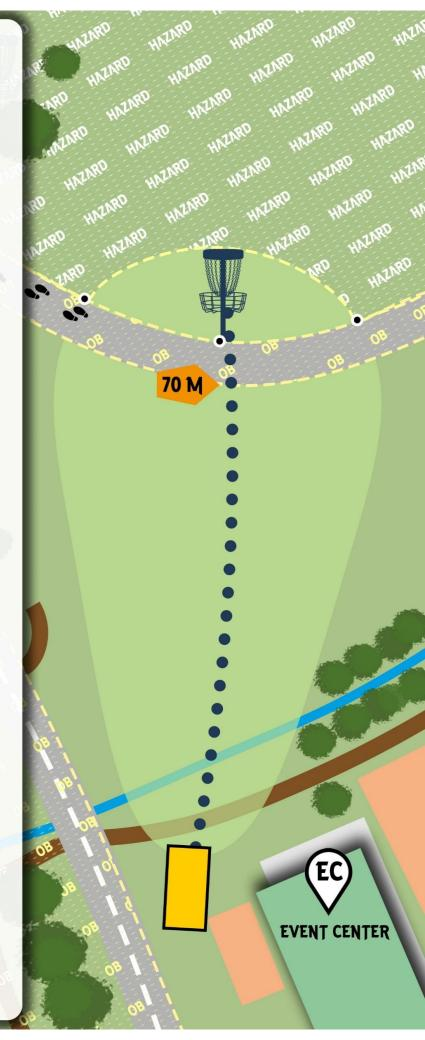


85 M

HAZARD ISLAND:

IF YOUR DISC LANDS COMPLETELY
IN THE HAZARD AREA, +1 AND
PLAY YOUR LIE FROM THE
POSITION OF THE DISC

ASPHALT ROADS OB NORMAL OB RULES



RECHTSATELIER

A PAR
A

158 M

DOUBLE MANDO

BETWEEN THE MARKED TREES, IF YOU MISS GO TO THE DZ +1

LEFT SIDE OB ROPENORMAL OB RULES







PAR

3

75 M

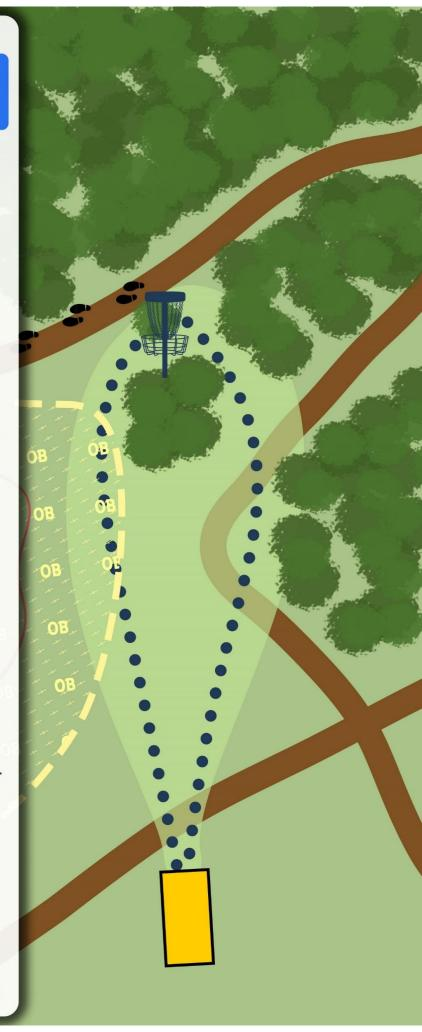
+12M

AREA LEFT OF
THE WOODEN FENCE OB
(IF YOUR DISC LANDS INSIDE,
THE WIRED FENCE PLEASE CONTACT
THE TD AFTER THE ROUND)

OB LINE IS THE LOWEST PART
OF THE WOODEN FENCE OR
THE WHITE ROPE AFTER
THE WOOD ENDS

NORMAL OB RULES

IF THE GROUP CANNOT AGREE IF THE DISC IS OB/NOT OB, PLAY A PROVISIONAL AND TAKE A PICTURE





PAR

4

240 M

-11M

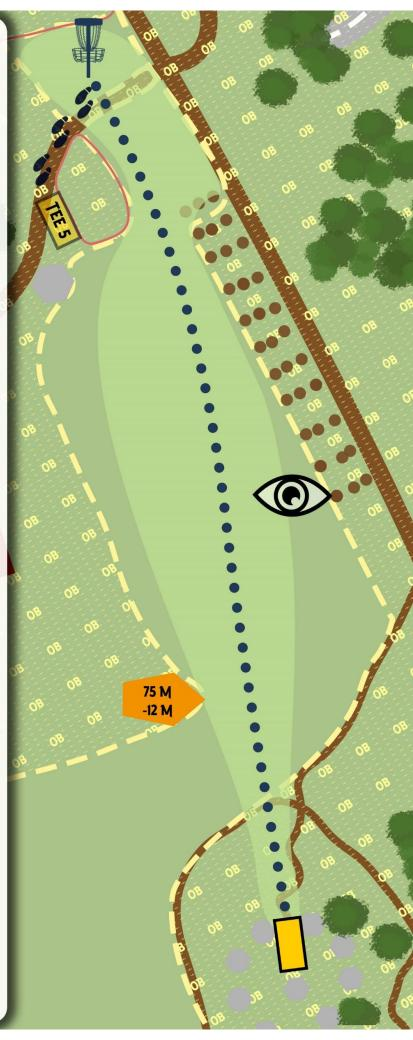
OB MARKED WITH WHITE ROPE & ORANGE FLAGS BASKET IS SURROUNDED BY OB

NORMAL OB RULES IN ALL SITUATIONS

PLEASE RESPECT THE RELIGIOUS SITE (STONES)

PLEASE WATCH OUT FOR PEDESTRIANS & CYCLISTS

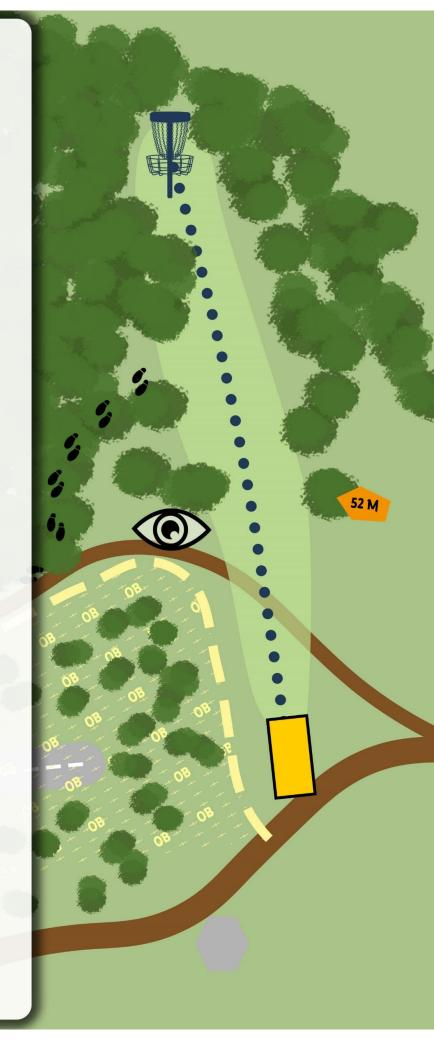
SPOT FOR THE GROUP BEHIND





100 M

OB LINE LEFT OF THE TEE NORMAL OB RULES





TIROLS HOCHPLATEAU



PAR

4

118M +11M





PAR
3

93M -10M





TIROLS HOCHPLATEAU



PAR

3

73M

+1 AND PLAY FROM
THE PREVIOUS LIE

SPOTTER







72M +9M

DOUBLE MANDO

BETWEEN THE MARKED TREES, IF YOU MISS GO TO THE DZ +1

THERE WILL BE A 10M ROPE TO CHECK CIRCLE 1





TIROLS HOCHPLATEAU



4

103M +4M

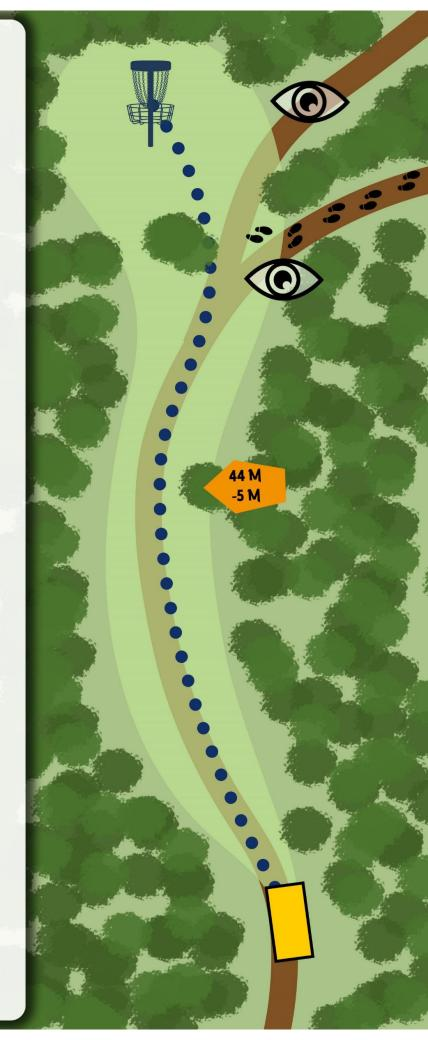




TIROLS HOCHPLATEAU



88M -7M

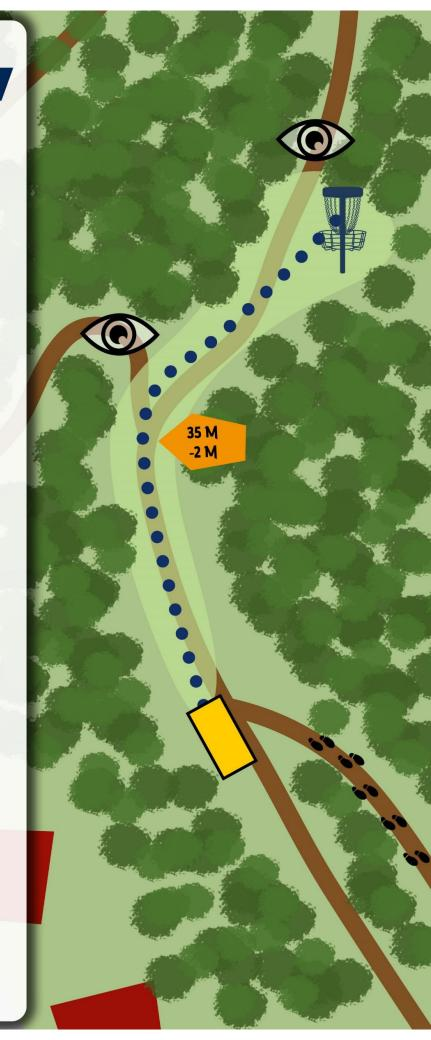




KAROSSERIE : BESCHRIFTUNG : DIGITALDRUCK

FAR 3

89M -4M







Physiotherapie PT Klaudia Ettlinger 6416 Obsteig



4

139M +3M





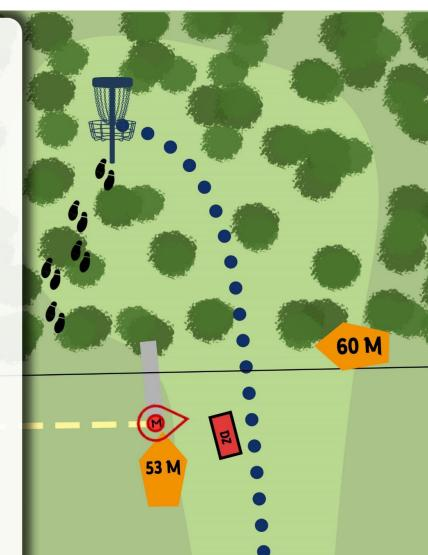
TIROLS HOCHPLATEAU



PAR 3

78M -2M

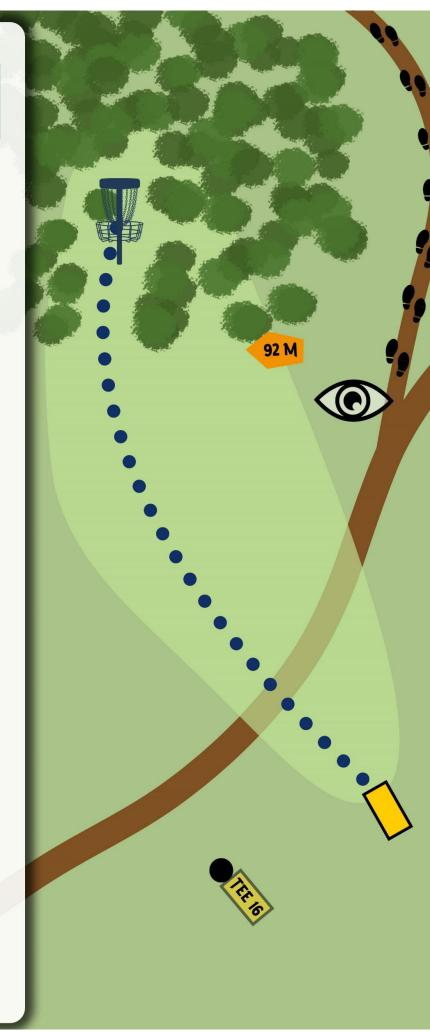
MANDO RIGHT
OF THE MARKED CONSTRUCTION,
IF YOU MISS GO TO THE DZ +1







115M -6M





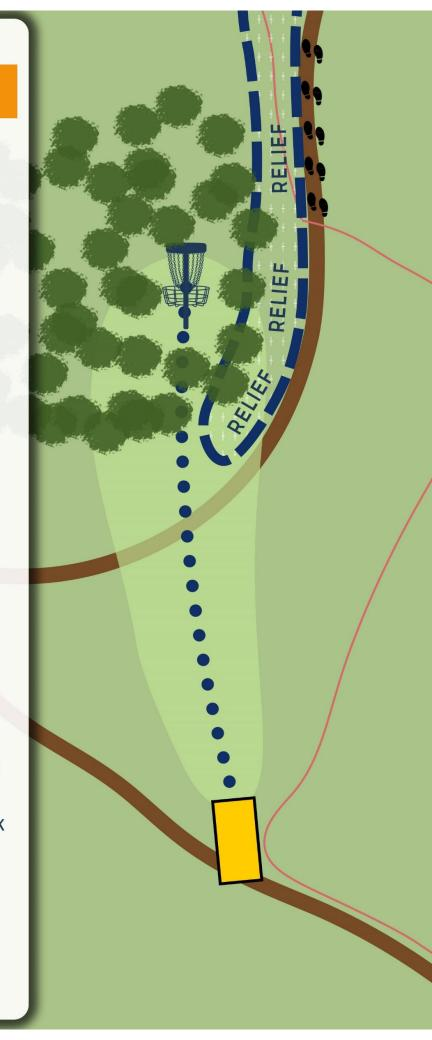


92M

REFIEF AREA INSIDE THE FLAGS

(FLAGS EXTENT TO INFINITY)
IT PLAYS AS OB WITHOUT
PENALTY AND YOU NEED TO MARK
YOUR LIE AT
THE FIRST POSSIBLE STANCE

IF YOU CANNOT AGREE IN THE GROUP, PLAY PROVISIONAL







3

103M -11M

ASPHALT AND BEYOND OB

GREEN OF HOLE 1 OB

AREA ON THE RIGHT SIDE OB

NORMAL OB RULES



Many Thanks to our Main Sponsor







Many Thanks to our Premium Sponsors



RECHTSATELIER





Many Thanks to all our Sponsors









ROSSERIE : BESCHRIFTUNG : DIGITALDRUCK















Many Thanks to all our Supporters





Seeberger





